

Product Catalogue 2010/11

Harrows
Discs
Rollers
Cultivators
Levellers

Manufactured by Redback Machinery - a division of Mech Agriculture

Del - 23 Noel Rodgers PI, Palmerston North Post - PO Box 9071, Palmerston North 4441


Email - info@redbackmachinery.co.nz

Ph 06 356 8781 - Fx 06 353 3322



### **Triangle & Chain Grass Harrows**

Double row of spiked 16mm Triangles & 4 rows of 12mm Plain Chain



2.5m (8')

3.0m (10')

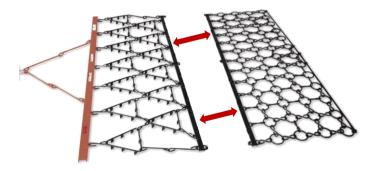
3.5m (11'6")

4.0m (13')

Heavy cast drag weights c/w s-hooks (each)

Depth 2.3m

High grade wear-resistant triangles & chain, Other sizes available on request



#### **Combo Harrows**

As above, but with detachable rear section

2.5m (8')

3.0m (10')

3.5m (11'6")



0

#### **ATV Grass Harrows**

Single row of spiked 16mm Triangles & 4 rows of 12mm Plain Chain



1.4m (4'7")

1.75m (5'8")

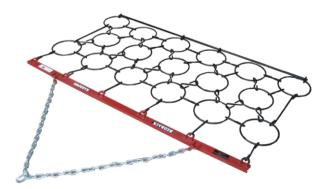
2.1m (7')

2.45m (8')

Heavy cast drag-weights c/w s-hooks (each)

Depth 1.7m

High grade wear-resistant triangles & chain, Other sizes available on request



#### **Budget Harrows**

3 rows of 10mm Open Chain

1.5m (5')

2.0m (6'7")

2.5m (8')

Depth 1.2m

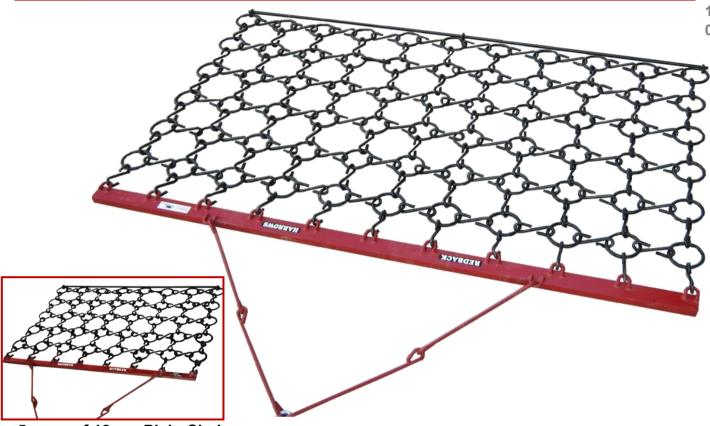


G

S T

2

### **Economy Harrows**



5 rows of 12mm Plain Chain...

1.0m (3')

1.5m (5')

1.75m (5'8")

Depth 1.3m

6 rows of 12mm Plain Chain c/w HD Drawbar...

2.0m (6'7")

2.5m (8')

3.0m (10')

3.5m (11'6")

Depth 1.5m

Heavy cast drag weights c/w s-hooks (each)

High grade wear-resistant chain Other sizes available on request




G

S T

### **Heavy Duty Triangle & Chain Hrws**

Double row of 20mm triangles & 4 rows of 16mm chain



3.0m (10') 3.5m (11'6") 4.0m (13') Depth 2.7m

High grade wear-resistant triangles & chain
All-welded construction
Drag weights included
Other sizes available on request

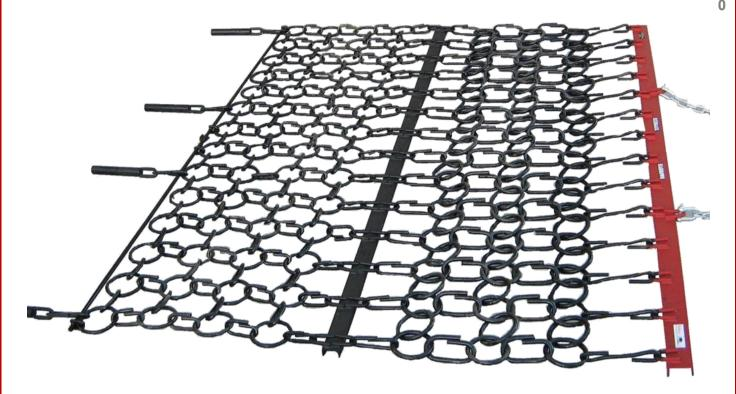


G

S T

#### **Heavy Duty Double Ring Harrows**

3 rows of 20mm super heavy chain & 4 rows of 16mm chain



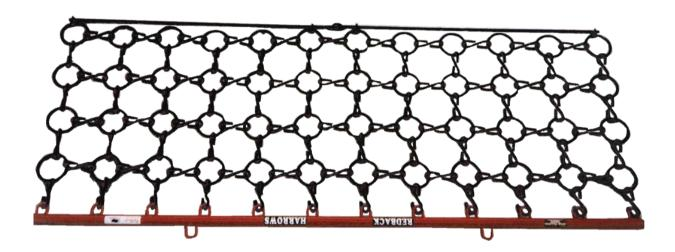
3.0m (10') 3.5m (11'6") 4.0m (13') Depth 2.7m

All-welded construction
Drag weights included
Other sizes available on request



U G U S T

**Plain Chain Seed Cover Harrows** 



3 rows - 10mm 4 rows - 12mm

2.5m (8')

2.7m (9')

3.0m (10')

3.5m (11'6")

Towing chains (per pair)

Depth 0.85m

Depth 1.1m

Other sizes available on request




G

Т

### **Heavy Duty Plain Chain Harrows**

5 rows of 16mm chain



3.0m (10') 3.5m (11'6") 4.0m (13') Depth 1.6m

> High grade wear-resistant chain All-welded construction Drag weights included Other sizes available on request



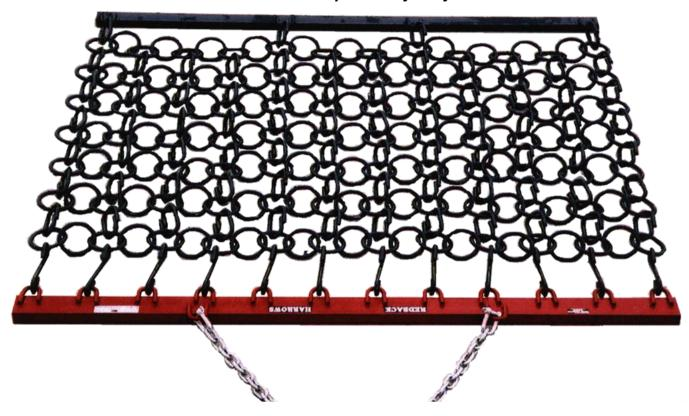
G

S T

2

### **Monster Chain Harrows**

7 rows of 20mm Super Heavy Duty Chain



3.0m (10') 3.5m (11'6") Depth 2.4m

All-welded construction
Rear drag bar standard
Other sizes available on request

24mm Chain Harrows



# U G U S T

0

#### Sand Harrows

4 rows of 10mm flat bar



1.5m (5')

2.0m (6'7")

2.5m (8')

3.0m (10')

Depth 2.2m

Rear drag bar standard, Ideal for sand tracks & arenas, Other sizes available on request



#### **Leaf Tine Harrows**

Solid welded construction

Per leaf

Solid Welded 20mm x 160mm tines 900mm coverage per leaf



2

# REDBACK

### **Folding Harrow Transporter**



Folding Harrow Transporter (Harrows not included)
Suit 5 - 6m Heavy Chain or Tine Harrows
Single acting ram



#### **Harrow Transporter**

Hrw Transporter (Hrws not included)
Suit harrows up to 3.5m HD
Single acting ram



#### **Trailing Offset Discs**

G U S T



#### 550 Series

560mm (22") scalloped front & plain rear blades 195mm (7 3/4") HD Spacers 3.1m (10') wide

#### 600 Series

610mm (24") Scalloped front & plain rear blades 230mm (9') HD Spacers 3.0m (10') wide Heavier top frame

Both models feature.......Hydraulic operated wheels - floatation tyres 1 1/2" square axle & bearings, Double member gangs tops

#### Option.....

Hydraulic front levelling ram & hoses



G

S T

2

### Cambridge Roller

26" (660mm) Rings x 3" (75mm) axle



(9') 2.74m rolling, 3.1m overall (10') 3.0m rolling, 3.4m overall

Removable drawbar

Dust-proof greaseable bearings

Double-tongued rear drawbar

Frame brace hoop & drawbar stand



G

S

2

**Roller Transporter** 



**Roller Transporter** 

Floatation tyres
Replaceable wooden tops
2.0m wide
Suitable for other implements

Option.....

3pt Linkage drawbar (see insert)



G U S T

2

#### **Small Roller**

20" (510mm) rings x 2 1/4" (57mm) axle



(5') 1.5m rolling, 1.95m overall (6'7") 2.0m rolling, 2.45m overall

Heavy cast greaseable bearings Rear towing eyes (for harrows) Bolt-on drawbar



### **Heavy Flat Roller**

1200mm dia x 12mm plate



2.4m (8') rolling, 2.8m overall

Removable drawbar, 75mm dust-proof greaseable bearings 1.4 tonne empty, 3.5 - 4.0 tonne full



#### **Spiker**

Т

2

300mm spikes

#### Spiker

Width - built to your requirements

Suitable for grassland aeration - golf courses, race tracks, etc



U G U S T

#### **Rigid Cultivator**



4 rows tines c/w Crumbler

3.0m (10') 29 tine

3.5m (11'6") 33 tine

Narrow model - tapered front, 3 rows tines c/w Crumbler

1.2m (4')

1.5m (5')

12mm S-Tines
Fully welded construction
Diagonal bracing



#### U G U S T

2

#### **Folding Cultivator**



#### **Standard Folding**

4.6m (15') 43 tine on twin frames c/w crumblers 5.5m (18') 51 tine on twin frames c/w crumblers

12mm S-Tines, Fully welded construction Diagonal bracing, Independent floating gangs

#### **HD Model**

4.6m (15') 43 tine on twin frames c/w HD crumblers 5.5m (18') 51 tine on twin frames c/w HD crumblers

Heavy wall RHS, Thicker Roller webs, Deeper tine stagger Trash clearance tines. Trailing models available on request

Option.....

Outer depth wheel in lieu of skids (pair)



S T

2

#### **Land Leveller**



Trailing model
3.0m 3 bar model
3pt Linkage drawbar (see insert)
Tine assembly - 2 bar, S tine, manual adjustment
Rear parallelogram drawbar

125mm RHS & Channel
Hyd rear wheels
Replaceable cutting edge
Filled in side plates
Requires Hyd Drawbar



G

2

#### **Heavy Duty Land Leveller**

Shown with optional tine assembly



Trailing model
3.0m 3 bar model
3pt Linkage drawbar attachment
Tine assembly - 2 bar, S tine, hyd adjustment incl ram & hoses
Rear parallelogram drawbar
Rear hydraulic hoses (pair)

150mm RHS & channel
Floatation rear hydraulic wheels
Bolt on reversible cutting edge
Filled in side plates
Front swivel towing eye
Requires HD Hyd Drawbar



#### **Mounted Leveller**



#### 3 point Linkage model

2.5m 2 bar

2.5m 3 bar

3.0m 2 bar

3.0m 3 bar

Channel levelling bars, Solid RHS Linkage frame, Clevis linkage pins



#### **Compact Leveller**

2

3 point Linkage model - light duty

1.8m 2 bar (up to 40HP)

Redback... The one with the 'BITE'