# For Earth, For Life



### KUBOTA COMPACT EXCAVATOR



M

# KX040-4

The superior compact excavator that combines superior strength and versatility with performance and user-friendly operation.

> This information is sourced from overseas and may not necessarily apply locally. It is essential that you confirm specifications and other information with your local Kubota dealer.



Kubota's CRS engine gives you the high torque you need to power through any tough task. The CRS electronically controls the timing and amount of fuel injection to lead to less engine noise and better fuel efficiency. In addition, the CRS helps reduce emissions and makes the KX040-4 EPA Tier IV-compliant.

## Common Rail System and Diesel Particulate Filter (DPF) Mufiler

The Common Rail System (CRS) electronically controls the fuel injection timing and amount in stages rather than all at once for optimal combustion. The results are great efficiency, better fuel economy and less engine noise. Its combination with the Exhaust Gas Recirculation (EGR) and Diesel Particulate Filter (DPF) Muffler reduces harmful emissions to make the KX040-4 Tier IV-compliant.

## Automatic regeneration system

Kubota's original automatic regeneration system automatically burns accumulated particulate matter (soot) in the DPF muffler to keep the muffler clean for longer operation. For safety reasons, automatic regeneration can be turned off with the inhibit switch when the excavator is operating in areas that are prone to fires.

## fill Introducing ECO PLU

1. A.

Kubota's original ECO PLUS prioritizes fuel economy, and supports the environment.

For tough digging applications, use Standard Mode and experience a 3% productivity improvement over the prior model and use less fuel, up to 12% less.

Activate Eco Mode with the flick of a switch for up to 20% fuel saving over prior model.



Eco Mode Switch

1234.5h
 17:06
 ●
 Eco Mode Indicator

ieco

STANDARD MODE
 Improved Productivity 
 Lower Fuel Consumption
 Compared to Prior Model

3% Productivity Increase

• Focus on Lower Fuel Consumption Compared to Prior Model

Productivity Same as Prior Model



# DELUXE INTERIOR

The KX040-4 raises the standard in 4-tonne excavator comfort with a spacious cab that rivals 5-tonne excavators. The luxurious cab features a wider entrance, greater legroom and a deluxe seat. Operability is greatly enhanced with more easy-to-use features than ever before.

## **New Spacious Cab**

Designed for greater comfort, the new large cab with a fully flat floor provides more legroom to minimise fatigue.

### **Easy-open Front Slide Window**

0

Unlike many excavator windows, the front glass window of the KX040-4 opens with ease. Just flip the latches on the window sides and slide it up. A gas-assist mechanism makes this action almost effortless.





Wider Entrance

The KX040-4's larger cab provides a much wider door and more ample foot space, to make getting on and off the excavator a breeze.



В

ſ



# Kubota .

### A. Deluxe Suspension Seat

Designed and engineered to fit better and to keep you working longer comfortably, Kubota's high-back suspension seat reduces strain and minimises operator fatigue. It reclines to accommodate your individual posture, and offers weight compensation, firm and adjustable wrist support and retractable seat belts.

#### 2-speed Travel Switch

By placing the 2-speed travel switch on the dozer lever, dozing operations can be done faster and easier.



### **C.** Cup Holder

With the convenience of a bigger cup holder, you can quench your thirst and work longer without leaving the cab. Or store your cell phone. The charging port is located conveniently close by.

### **D.** Wrist Rest

A thoughtfully designed wrist rest enhances operation and reduces operator fatigue.

### E. Air Conditioning

The overall air circulation in the cab has been improved, thanks to a stronger cooling/heating unit and the positioning of six vents around the operator to offer better all-round comfort.



Kubota

## Fully Flat Floor

For added comfort, the cabin floor is completely flat for greater legroom and a more spacious feel.

### TPSS

The Two-Pattern Selection System positioned under the seat allows the operator to shift control styles conveniently while seated. A simple turn of a switch is all it takes to select between the ISO pattern and the SAE backhoe pattern.

# SUPERIOR PERFORMANCE

## Proportional flow control of auxiliary circuit (AUX1 and AUX2) and maximum oil flow setting

**KUBOTA** 

The KX040-4 is available with both standard AUX1 and AUX2 auxiliary circuits. The convenient thumb-operated switch on the lever allows easy proportional flow control of the auxiliary circuit, while a forefinger-operated on/off switch enables simple operation of special applications that require a constant oil flow. The maximum oil flow setting is conveniently adjustable from the digital panel. Up to five flow rates corresponding to specific attachments can be programmed in the memory on the digital panel for easy retrieval for the next job.





0 00

### Strong bucket breakout

Even when heavily loaded, the KX040-4 won't slow down, thanks to its powerful breakout force.

The KX040-4 has the power and versatility to take on almost any task even in the toughest conditions. Combined with improved digging and lifting power, and smoother travel performance, it can get the job done right!

### **Float position**

You don't need to adjust the dozer height to make a clean ground surface—after backfilling, just travel backward along the covered ditch with the dozer in the float position. The float function is also standard on the straight blade making ground-finishing work fast and easy!

### Auto-shift

F

The auto-shift system enables automatic travel shift from high to low depending on traction effort and terrain. This gives smoother simultaneous operations when dozing and turning.

### Travel negative brake

KX040-4

The travel negative brake locks the tracks to prevent inadvertent movement of the machine. This keeps the excavator secure during transport or while parked on slopes.

### Auto idling system

Save fuel with Kubota's Auto Idle. When the control levers are in neutral for more than 4 seconds, the engine RPM automatically idles. Move any control lever and the engine RPM immediately returns. This innovative feature reduces noise and exhaust emissions while reducing operating costs.

# **One-sided Engine Maintenance**

Kubota makes it easier for you to keep the KX040-4 in tip-top condition. Full-opening rear and right side bonnets make access to the engine, control valves and various components easier for inspections and repairs.

- A. DPF Muffler
- **B.** Fuel Filter
- **C.** Water Separater
- **D.** Alternator
- E. Starter Motor



### Two-piece hose design

The two-piece hose connections for the dozer simplify hose replacement and reduce downtime.

### **Protected cylinder hoses**

The bucket cylinder hoses are located inside the arm. And the boom cylinder hoses are routed under the boom bottom.

### **Centralized swivel bearing lubrication**

Grease ports for the swivel bearing, gear teeth, and swing cylinder pin are conveniently grouped on the front of the house.

### Front pin bushings

To maximize durability, we've introduced bushings on all of the pivot points on the front attachment and connecting points on the swing bracket.

# MAINTENANCE S SAFETY

Although your Kubota excavator is state-of-the-art, its maintenance doesn't get much easier. Thanks to the full-opening rear and right side bonnets, engine, control valves and various components are accessible for easy inspection and repair.

### Accumulator

The accumulator makes replacing attachments safer and more efficient. Turning the key to the "on" position clears residual pressure in the auxiliary hydraulic hose. If the engine is accidentally shut off while the front attachment is raised, turning the key to the "on" position allows you to safely lower it.

### Safety

Safety is designed into every detail of the KX040-4. An Engine Start Lockout System prevents the engine from starting when the safety levers are lowered. A Safety Lever Lockout System helps prevent unexpected excavator and attachment movement when entering or exiting the machine. An Auto House Parking Brake automatically locks the house in the position it was in when the engine was shut off, eliminating the need for a swing lock pin. It also makes the excavator more compact during transport and more secure when parked on an incline.



# NEW DIGITAL PANEL



- A. Hour Meter
- **B.** Coolant Temperature
- C. Clock
- D. Fuel Level
- E. Engine RPM



Following the excellence of Kubota's Intelligent Control System, the new digital panel puts convenience at the operator's fingertips. Featuring easier button operation, the user-friendly digital panel is positioned to the front right corner of the operator. This operator-facing wider display greatly improves visibility. With easier access, simpler settings, easy-to-read indicators and alerts, you'll always be aware of the excavator's functioning status.

### **Operation History Record**

Operation history is automatically recorded on the KX040-4. You can trace back up to 90 days of the machine's usage dates by simply checking the built-in calendar.





**Service Mode** 



**Operation History Record** 



Warning Mode



### Max. Oil Flow Setting (AUX1 and AUX2)

## Automatic regeneration mode

The automatic regeneration system automatically burns particulate matter (soot) that accumulates in the diesel particulate filter (DPF) muffler. The soot is burned when the engine is operating at sufficient engine speed for regeneration. If the engine speed is lower than the required level for regeneration, the indicator requests an increase in the engine speed to keep the accumulation level low and the DPF clean. A service call or DPF filter replacement is required when the accumulated soot reaches a level that reduces the engine speed.



# KX040-4 OPTIONS

### **STANDARD EQUIPMENT**

#### Safety system

- Engine start safety system
- Travel motor with disc brake
- Swivel motor with disc brake
- All hydraulic control
  Travel alarm

### Working equipment

- Auxiliary hydraulic circuit 1 and 2 with relief valve
- 2 working lights on cab/canopy and 1 light on the boom
- Dozer blade with float function

#### **Operator's space**

- ROPS/OPG (Top Guard Level I) cab and canopy
- Weight-adjustable full suspension seat
- Retractable seat belt
- Hydraulic pilot control levers with wrist rests
- Travel levers with foot pedals
- Two pattern selection system
- Digital panel
- 12V power source
- Cup holder
- Horn

### **Engine/Fuel system**

- Double element air filter
- Auto idling system
- Water separator with drain cock

### Undercarriage

- 350mm rubber track
- 1 × upper track roller
- 4 double-flange track rollers on each side
- 2-speed travel switch on dozer lever
- 2-speed travel with auto-shift

#### **Hydraulic system**

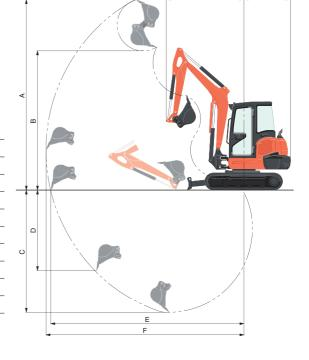
- 1-pump load sensing system
- Pressure accumulator
- Hydraulic pressure checking ports
- Straight travel circuit
- Third line hydraulic return
- Auxiliary hold switch (AUX1)
- Adjustable maximum oil flow on auxiliary hydraulic circuits 1 and 2

#### Others

- Tool box
- Grease gun holder

### **OPTIONAL EQUIPMENT**

- Cab with A/C
- Beacon lights
- 350mm steel track



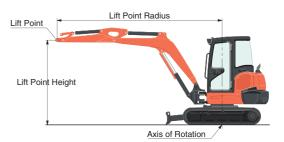
### WORKING RANGE

	M	KX040-4					
A Max. digging height			mm	5335			
В	B Max. dumping height			3900			
С	C Max. digging depth			3420			
D	D Max. vertical digging depth			2255			
Е	E Max. digging radius, at ground level			5410			
F	F Max. digging radius			5540			
G	Min. turning radius	W/o swing	mm	2180			
		W swing	mm	1805			
Н	H Min. tail turning radius			1300			

### LIFTING CAPACITY

Machine with cab and rubber crawler, without bucket

LIFT POINT HEIGHT (m)		LIFTING CAPACITY OVER-FRONT BLADE DOWN unit=kg			LIFTING CAPACITY OVER-SIDE unit=kg		
		LIFT POINT RADIUS (m)			LIFT POINT RADIUS (m)		
		3	4	MAX	3	4	MAX
	3	-	730	750	-	640	550
	2	950	800	760	950	620	480
	1	1260	910	780	890	600	460
GL	0	1430	990	810	850	580	470



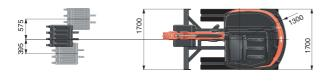
### SPECIFICATIONS

Model			KX040-4		
Type of ROPS/	OPG (Top Guard Level I)	*	Canopy / Cab		
Type of tracks			Rubber / Steel		
	Model			Kubota D1803-CR-TE4	
Engine	Output (SAE J1995 gros	ss)	HP (kW) / rpm	40.4 (30.1) / 2200	
Engine	Output (SAE J1349 net)		HP (kW) / rpm	38.5 (29.0) / 2200	
	Displacement		CC	1826	
	Overall length		mm	5085	
Dimensions	Overall height Rubber / Steel		mm	2485 / 2485	
Dimensions	Overall width		mm	1700	
	Min. ground clearance			330	
Lhuduquilia	Pump capacity		ℓ/min	92.4	
Hydraulic system	Auxiliary hydraulic flow	AUX1 / AUX2	ℓ/min	37 / 65	
oyotom	Max. breakout force	Bucket / Arm	kgf	4325 / 1865	
	Travel speed	Low / High	km/h	2.9 / 5.0	
	Max. traction force	Low speed	kgf	4420	
	Tumbler distance		mm	1710	
Drive system	Crawler length		mm	2175	
	Shoe width		mm	350	
	Ground contact pressure	Rubber Canopy/Cab	kPa	31.2 / 32.3	
		Steel Canopy/Cab	kPa	31.8 / 32.8	
Swing system	Unit swing speed		rpm	9.2	
eg eyete	Boom swing angle	Left / Right	degree	70 / 55	
	Dimensions	Width	mm	1700	
Blade		Height	mm	350	
	Max. lift above ground		mm	400	
	Max. drop below ground		mm	405	
	eservoir / System)		42 / 74		
Fuel reservoir			64		
Operating weig		Rubber Canopy/Cab		4170 / 4310	
(Including opera	ator's weight @ 75 kgs)	Steel Canopy/Cab	kg	4240 / 4380	

\* OPG (Top Guard Level I) in accordance with ISO10262 is equivalent in definition to FOPS (Falling Object Protective Structure).

The company reserves the right to change the above specifications without notice. This brochure is for descriptive purposes only. Please contact your local Kubota dealer for warranty infomation. For your safety, Kubota strongly recommends the use of a Rollover Protective Structure (ROPS) and seat belt for almost all applications.

### DIMENSIONS





Unit: mm

©2013 Kubota Corporation

# Kubota

### **KUBOTA Tractor Australia Pty Ltd**

25-29 Permas Way, TRUGANINA Vic, 3029 Freecall: 1800 334 653 Email: sales@kubota.com.au

Web Site: http://www.kubota.com.au

#### **CB** Norwood Distributors Ltd

PO Box 1265, 888 Tremaine Avenue, Palmerston North 0800 KUBOTA Tel: 06 356 4920 Fax: 06 356 4939

Web Site: http://www.kubota.co.nz